Meta-analysis of dietary supplementation with hemp products (*Cannabis sativa* L.) in broiler chicken: performances, blood profiles, intestinal morphology, and meat physicochemical parameters

# Sopian, Y.<sup>1\*</sup>, Pirompud, P.<sup>2</sup>, Patthararangsarith, P.<sup>3</sup>, Sivapirunthep, P.<sup>3</sup> and Chaosap, C.<sup>3</sup>

<sup>1</sup>Doctoral Program in Innovative Tropical Agriculture, School of Industrial Education and Technology, King Mongkut's Institute of Technology Ladkrabang, Bangkok 10520, Thailand; <sup>2</sup>Sungroup Company, Thailand 1/97-98 Phaholyothin Soi 40, Senanikom, Jathujak, Bangkok 10900 Thailand; <sup>3</sup>Department of Agricultural Education, School of Industrial Education and Technology, King Mongkut's Institute of Technology Ladkrabang, Bangkok 10520, Thailand.

Sopian, Y., Pirompud, P., Patthararangsarith, P., Sivapirunthep, P. and Chaosap, C. (2025). Metaanalysis of dietary supplementation with hemp products (*Cannabis sativa* L.) in broiler chicken: performances, blood profiles, intestinal morphology, and meat physicochemical parameters. International Journal of Agricultural Technology 21(1):261-274.

Abstract The results showed that dietary hemp products reduced plasma triglycerides (SMD = - 2.263; P < 0.01), cholesterol (SMD = -1.239; P < 0.05), and low-density lipoprotein (SMD = - 5.711; P < 0.01), whereas the plasma high-density lipoprotein (SMD = 3.193; P < 0.01) and jejunal villus height (SMD = 4.536; P < 0.01) were increased. However, broiler performances (average daily feed intake, body weight, feed conversion ratio) and meat physicochemical parameters (pH, lightness, redness, yellowness, crude protein, and ether extract) were not significantly affected. Therefore, the study indicated that dietary hemp products in broiler chicken could improve blood profiles and gut health, suggesting their potential as an alternative feedstuff in broiler production.

Keywords: Cholesterol, High-density lipoproteins, Low-density lipoproteins, Villus height

## Introduction

*Cannabis sativa* L. is one of the most versatile plants globally. It has been grown for its fiber, seed, and medicinal properties (Xu *et al.*, 2021). The clasification of cannabis is primarily determined by its tetrahydrocannabinol (THC) content, which influences its legal classification. In the United States, cannabis must have a THC level below 0.3% to be categorized as Hemp, while in European countries, the threshold is set at 0.2% (Small, 2015). Currently, the growing global interest in cannabis has coincided with its legalization in many countries (EFSA, 2011; Small, 2015). Therefore, several studies have evaluated

<sup>\*</sup> Corresponding Author: Sopian, Y.; Email: yusupsopian31@gmail.com

a range of hemp products nutrient content and its potential application, including hemp seeds (HS), hemp cake (HC), and hemp oil (HO). Vonapartis *et al.* (2015) and Karlsson *et al.* (2010) reported that whole HS contains 25.6% crude protein and 29.2% crude fat, whereas the HC reported higher crude protein content (34.4%) and lower fat (12.4%). Meanwhile, HO has a favorable fatty acid composition (Jing *et al.*, 2017; Kanbur, 2022).

Recently, Hemp products have been studied as potential feedstuff in broiler chicken (Kanbur, 2022; Mahmoudi et al., 2015; Vispute et al., 2019). Khan et al. (2010) evaluated the effect of HS (5%, 10%, or 20%) in broiler chicken during 42 days of the experiment. The maximum of HS up to 20% increases body weight and feed efficiency. In addition, HC was fed to the broiler, resulting in no significant differences in body weight, feed intake, or feed efficiency (Eriksson and Wall, 2012). However, feeding HO harms those variables in young broiler chicks but improves the fatty acid profile of abdominal fat (Kanbur, 2022). Jing et al. (2017) also noticed that the HO supplementation increased favorable fatty acid content in broiler chickens' breast and thigh meat. Furthermore, Stastnik et al. (2019) investigated the impact of incorporating HC into broiler diets on the carcass characteristics of broiler chickens. Their findings indicated that adding HC at 5% and 15% levels did not significantly alter carcass yield, breast meat percentage, or thigh meat percentage. No notable differences were observed between broilers fed HC and those given HS or HO (Kanbur, 2022; Khan et al., 2009; Vispute et al., 2019). Moreover, another study reported that HC inclusion in diets at 10% and 20% decreased abdominal fat (Eriksson and Wall, 2012). The differences in the results of several studies may be attributed to differences in the hemp products, broiler breed, dosage, and other factors.

Meta-analysis is an advanced statistical method used to quantitatively combine findings from all available and relevant studies on a particular research topic. This technique helps to identify the factors that affect the direction and strength of the relationships between variables (Gurevitch *et al.*, 2018). This statistical approach has recently been increasingly applied in broiler nutrition (Ogbuewu *et al.*, 2020; Ogbuewu *et al.*, 2023; Sopian *et al.*, 2024). Therefore, the current meta-analysis aimed to investigate the effects of hemp products supplementation on broiler performances, blood profiles, intestinal morphology, and meat physicochemical parameters from selected studies.

#### Materials and methods

The list of studies examining the use of hemp products in broiler chicken diets was compiled from PubMed, Google Scholar, and Scopus using search terms such as "hemp," "seed," "oil," "cake," and "broiler," combined with Boolean operators (AND/OR). Additionally, the reference lists of pertinent

articles were manually checked to identify further relevant studies. The metaanalysis was included the controlled experiments evaluating the effects of hemp products on broiler chickens, and provided at least one relevant outcome with data for both control and experimental groups, mean values, the number of birds per dietary group, and measures of variability presented in numerical or graphical form. The selection process is illustrated in Figure 1.

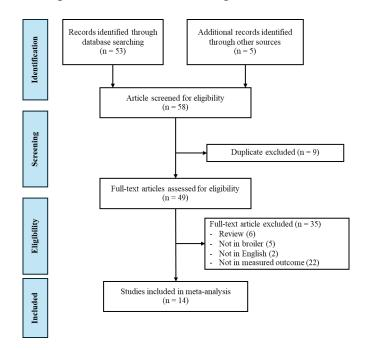


Figure 1. Article selection flow chart for the meta-analysis.

The meta-analysis was conducted using a random-effects model with the Open Meta-analyst for Ecology and Evolution (OpenMEE) software (Wallace *et al.*, 2017), utilizing the DerSimonian-Laird approach (DerSimonian and Laird, 2015). Results were reported according to Koricheva *et al.* (2013), as standardized mean differences (SMD) with a 95% confidence interval (CI). Pooled results were deemed significant at a 5% probability level. Heterogeneity was evaluated using the I<sup>2</sup> statistic (Higgins *et al.*, 2003). To identify the sources of heterogeneity, a subgroup analysis was conducted to examine the effects of moderator variables, specifically hemp products and inclusion levels. However, this was not done for subgroups with fewer than three studies due to low statistical power (Ogbuewu *et al.*, 2020). Publication bias was not assessed as the number of studies per outcome was less than ten (Ogbuewu *et al.*, 2023).

## Results

A systematic search was done across three databases which identified 58 prospective studies, with 14 of these meeting the inclusion criteria. The selected studies for the analysis were conducted in eight countries spanning three continents. The earliest study had done from 2010, while the most recent was gathered from 2023. Hemp products' level of inclusion ranged from 0-30% HS, 0-24% HC, and 0-9% HO. The detailed characteristics of the studies included in this meta-analysis are described in Table 1.

The forest plot revealed that the broiler's performance, average daily feed intake (ADFI), was not significantly affected by hemp products (SMD = 0.057; 95% CI -0.208, 0.322; I = 31.93%; P > 0.05; Figure 2). Similarly, body weight (BW) (SMD = -0.626; 95% CI -1.721, 0.468; I = 93.73%; P > 0.05; Figure 3) and feed conversion ratio (FCR) (SMD = 0.207; 95% CI -0.079, 0.494; I = 65.16%; P > 0.05; Figure 4) had similar results as compared to control groups. Subgroup analysis by the level of inclusion and hemp products were illustrated in Table 2. The results showed that the level of inclusion of hemp products at  $\leq$  10% and >10% had similar performance compared to the control. However, broilers offered HO had lower FCR (SMD = -0.586; 95% CI -1.042, -0.131; P < 0.05) and BW (SMD = -6.221; 95% CI -8.695, -3.747; P < 0.01) than the control, whereas HS had higher FCR than the control (SMD = 0.618; 95% CI 0.228, 1.007; P < 0.05).

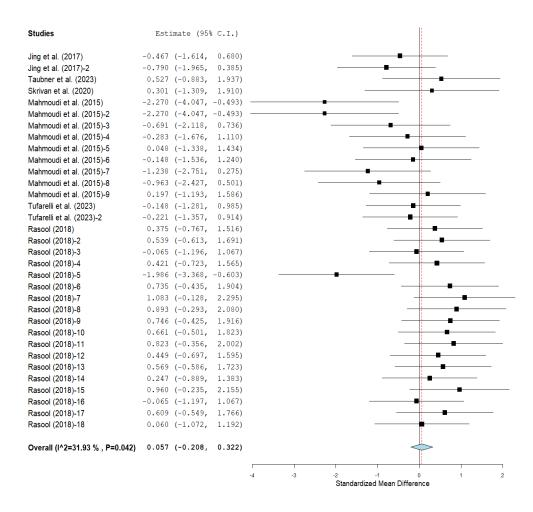
The broiler blood profiles fed with hemp products is shown in Table 3. There were significantly lower triglycerides (SMD = -2.263; 95% CI -3.265, -1.261; P < 0.01), cholesterol (SMD = -1.239; 95% CI -2.286, -0.192; P < 0.05), and low-density lipoproteins (LDL) (SMD = -5.711; 95% CI -8.843, -2.579; P < 0.01), but higher high-density lipoproteins (HDL) (SMD = 3.193; 95% CI 1.08, 5.307; P < 0.01) in broiler chickens fed hemp products than controls. However, the treatment diets did not affect aspartate transaminase (AST) and alanine transaminase (ALT) (P > 0.05).

The influence of hemp products on intestinal morphology and meat physicochemical parameters in broiler chickens is shown in Table 4. The hemp products increased villus height (VH) (SMD = 4.536; 95% CI 2.259, 6.813; P < 0.01) in broiler chicken. However, the treatments had no significant effect on crypt depth (CD) and VH/CD compared with the control. Similarly, the treatment groups had comparable content of crude protein (CP), ether extract (EE), pH, and meat color (lightness (L\*), redness (a\*), and yellowness (b\*)) of chicken meat with the control groups.

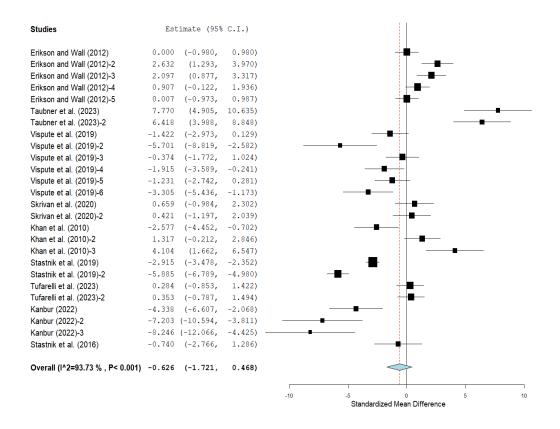
Authors	Country	Continent	Inclusion (%)	Hemp products	Outcomes	
Jing et al. (2017)	Canada	North America	0, 3, 6	Hemp Oil	ADFI, FCR	
Eriksson and Wall (2012)	Sweden	Europe	0, 10, 20	Hemp Cake	BW, FCR	
Taubner <i>et al.</i> (2023)	Czech	Europe	0,4	Hemp Seed	BW, FCR	
Vispute <i>et al.</i> (2019)	India	Asia	0, 0.2, 0.3	Hemp Seed	BW, FCR, TG, TC, HDL, LDL, ALT, AST, VH, CD, VH/CD	
Skrivan <i>et al.</i> (2020)	Czech	Europe	0, 4	Hemp Seed	BW, FCR	
Mahmoudi <i>et al.</i> (2015)	Iran	Asia	0, 2.5, 5, 7.5	Hemp Seed	ADFI, ADG, FCR, TG, TC, HDL, LDL, ALT, AST	
Sana et al. (2024)	Pakistan	Asia	0, 10, 15, 20	Hemp Seed	FCR, VH, CD, VH/CD	
Khan et al. (2010)	Pakistan	Asia	0, 5, 10, 20	Hemp Seed	BW, FCR	
Stastnik <i>et al.</i> (2019)	Czech	Europe	0, 5, 15	Hemp Cake	BW, CP, EE, pH, L*, a*, b*	
Tufarelli <i>et al.</i> (2023)	Italy	Europe	0, 5, 10	Hemp Cake	BW, ADFI, FCR, CP, EE, pH, L*, a*, b*	
Rasool (2018)	Canada	North America	0, 10, 20, 30; 8, 16, 24; 3, 6, 9; 0, 6, 12, 18; 5, 10, 15; 2, 4, 6	Hemp Seed, Hemp Cake, Hemp Oil	ADFI, FCR	
Kanbur (2022)	Turkey	Asia	0, 1.22, 3.05, 6.10	Hemp Oil	BW, FCR, pH, L*, a*, b*, TG, TC, HDL, LDL, ALT, AST	
Vispute <i>et al</i> . (2021)	India	Asia	0, 0.2, 0.3	Hemp Seed	pH	
(2021) Stastnik <i>et al.</i> (2016)	Czech	Europe	0, 2.5	Hemp Cake	BW	

Table 1. Overview of studies included in the meta-analysis

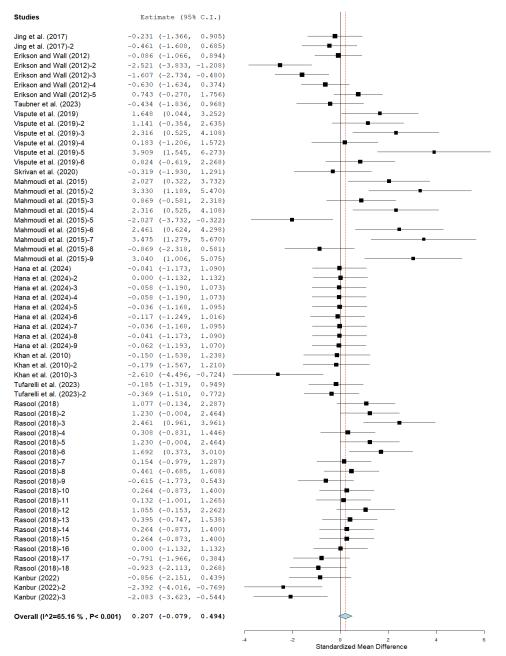
<sup>1</sup>BW, body weight; ADFI, average daily feed intake; FCR, feed conversion rate; TC, total cholesterol; TG, trygliceride; ALT, alanine transaminase; AST, aspartate transaminase; LDL, low-density lipoprotein; HDL, high-density lipoprotein; CD, crypth depth; VH, villus height; VH/CD, villus height to crypth dept ratio; CP, crude protein; EE, ether extract; L\*, lightness; a\*, redness; b\*, yellowness.



**Figure 2.** Forest plot of the standardized mean difference (SMD) and 95% confidence interval of Hemp products on broiler average daily feed intake (ADFI), Pooled estimates are regarded as significant when the solid line does not intersect the diamond at the bottom of the forest plot (Koricheva *et al.*, 2013)



**Figure 3.** Forest plot of the standardized mean difference (SMD) and 95% confidence interval of Hemp products on broiler body weight (BW), Pooled estimates are regarded as significant when the solid line does not intersect the diamond at the bottom of the forest plot (Koricheva *et al.*, 2013)



**Figure 4.** Forest plot of the standardized mean difference (SMD) and 95% confidence interval of Hemp products on broiler feed conversion ratio (FCR), Pooled estimates are regarded as significant when the solid line does not intersect the diamond at the bottom of the forest plot (Koricheva *et al.*, 2013)

Variables <sup>2</sup>	Covariate	Subgroup <sup>3</sup>	SMD	95% CI		SE	P-value
v arrables	Covariate	Subgroup	SIVID	Lower	Upper	SL	1 value
ADFI	Inclusion (%)	≤10	0.003	-0.281	0.286	0.145	0.986
		> 10	0.252	-0.424	0.929	0.345	0.465
	Hemp products	HS	-0.097	-0.494	0.300	0.202	0.632
		HC	0.115	-0.459	0.689	0.293	0.695
		HO	0.247	-0.218	0.711	0.237	0.298
BW	Inclusion (%)	$\leq 10$	-0.792	-1.905	0.321	0.568	0.163
		> 10	0.174	-3.181	3.529	1.712	0.919
	Hemp products	HS	0.262	-1.287	1.811	0.790	0.740
		HC	-0.347	-2.005	1.311	0.846	0.682
		НО	-6.221	-8.695	-3.747	1.262	< 0.001
FCR	Inclusion (%)	$\leq 10$	0.206	-0.153	0.566	0.183	0.261
		> 10	0.230	-0.249	0.708	0.244	0.347
	Hemp products	HS	0.618	0.228	1.007	0.199	0.002
		HC	-0.039	-0.593	0.514	0.282	0.890
	1: 1 1:00	HO	-0.586	-1.042	-0.131	0.232	0.012

**Table 2.** Subgroup-analysis of the effect of level of inclusion and hemp products (*Cannabis sativa* L) on broiler performances<sup>1</sup>

<sup>1</sup>SMD, standardized mean differences; CI, confidence interval; SE, standard error.

<sup>2</sup>ADFI, average daily feed intake; BW, body weight; FCR, feed conversion rate.

<sup>3</sup>HS, hemp seed; HC, hemp cake; HO, hemp oil.

Table 3. Blood profiles of broilers fed hemp products<sup>1</sup>

Outcomes <sup>2</sup>	N	SMD	95% CI		SE	P-value	Heterogeneity	
			Lower	Upper	SL	i vulue	$I^2$	P-value
Triglycerides	8	-2.263	-3.265	-1.261	0.511	< 0.001	83.30	< 0.001
Cholesterol	8	-1.239	-2.286	-0.192	0.534	0.020	87.86	< 0.001
HDL	5	3.193	1.080	5.307	1.078	0.003	88.98	< 0.001
LDL	5	-5.711	-8.843	-2.579	1.598	< 0.001	91.02	< 0.001
AST	5	-0.817	-2.767	1.133	0.995	0.412	90.96	< 0.001
ALT	5	0.787	-0.185	1.758	0.496	0.113	81.09	< 0.001

<sup>1</sup>N, number of comparisons; SMD, standardized mean differences; CI, confidence interval; SE, standard error, I<sup>2</sup>, inconsistency index.

<sup>2</sup>LDL, low-density lipoprotein; HDL, high-density lipoprotein; ALT, alanine transaminase; AST, aspartate transaminase.

Outcomes <sup>1</sup>	N	SMD <sup>2</sup>	95% CI		SE	P-value	Heterogeneity		
	19		Lower	Upper	SE	i -value	$I^2$	P-value	
Jejunal histomorphology									
VH	5	4.536	2.259	6.813	1.162	< 0.001	83.65	< 0.001	
CD	5	0.464	-0.051	0.979	0.263	0.077	0.00	0.909	
VH/CD	5	0.479	-0.038	0.995	0.263	0.069	0.00	0.839	
Meat physicochemical parameters									
СР	4	0.111	-0.484	0.705	0.304	0.716	0.00	0.795	
EE	4	-0.807	-2.510	0.896	0.869	0.353	83.72	< 0.001	
pН	9	0.124	-0.264	0.513	0.198	0.531	0.00	0.983	
L*	7	0.234	-0.080	0.549	0.161	0.145	0.00	0.73	
a*	7	-0.072	-0.385	0.242	0.160	0.654	0.00	0.806	
<u>b*</u>	7	-0.617	-1.513	0.278	0.457	0.176	84.92	< 0.001	

**Table 4.** Intestinal morphology and meat physicochemical parameters of broilers fed hemp products<sup>1</sup>

<sup>1</sup>N, number of comparisons; SMD, standardized mean differences; CI, confidence interval; SE, standard error, I<sup>2</sup>, inconsistency index.

<sup>2</sup>VH, villus height; CD, crypth depth; VH/CD, villus height to crypth dept ratio; CP, crude protein; EE, ether extract; L\*, lightness; a\*, redness; b\*, yellowness.

## Discussion

The pooled results indicated that dietary hemp products did not negatively affect broiler performance (ADFI, BW, and FCR). These findings are consistent with previous research by Sana et al. (2024), Tufarelli et al. (2023), and Jing et al. (2017), all of which reported no significant impact of hemp products on broiler performance. However, subgroup analyses revealed that supplementation with HO led to lower body weight than the control group. This observation aligns with Kanbur (2022), who also found a reduction in BW among young broilers receiving HO. In contrast, no significant differences in BW and ADFI were observed for the HS and HC treatments. This result agrees with Rasool (2018), who found no effect of hemp products (HS, HO, and HC) on growth performance in broiler diets. In addition, Jing et al. (2017) found no discernible effect of HO supplementation at 3% and 6% levels in broilers during the starter period (1-21 days). However, Khan et al. (2010) reported improved performance with a 20% HS inclusion in the diet compared to the control. This could be attributed to the HS richness in fatty acids content, high-quality amino acids and other essential components, including vitamins and minerals. Overall, these results support the potential use of hemp products in broiler feed. Nevertheless, it is important to

consider that the effects of dietary hemp products may vary depending on factors such as form, dosage, duration, broiler strain, and other experimental conditions (Sana *et al.*, 2024).

Blood parameters are frequently used in nutritional research to evaluate the impact of unconventional feed ingredients (Ogbuewu et al., 2015). The results from recent studies indicate that hemp products influence the blood biochemical profile of broiler chickens by reducing plasma triglycerides, cholesterol, and lowdensity lipoprotein (LDL) levels while simultaneously increasing high-density lipoprotein (HDL) levels. These modifications in serum lipid profiles are attributed to the distinctive lipid composition of hemp seeds, which are abundant in essential fatty acids (Vispute et al., 2019). Additionally, the supplementation of polyunsaturated fatty acids (PUFAs) in poultry diets has been shown to lower blood cholesterol and overall lipid levels (Alagawany et al., 2019). Hemp seeds are particularly rich in essential fatty acids, including omega-6 and omega-3, which make up to 90% of their total fatty acid content (Callaway, 2004). The study also found no significant differences in alanine transaminase (ALT) and aspartate transaminase (AST) levels across the dietary groups. ALT levels typically increase with liver cell injury and are notably elevated in cases of toxininduced liver damage, whereas AST levels rise with tissue necrosis and chronic liver conditions (Gowda et al., 2009). Therefore, the study suggests that dietary hemp products did not alter broiler liver function.

Understanding diet's effects on the intestinal tract's morphological characteristics is essential for evaluating digestive efficiency. This efficiency depends on the enteric mucosal surface and the functional properties of the epithelial cells (Stillhart et al., 2020). In the present meta-analysis, hemp products enhanced intestinal morphology by increasing villus height (VH) in broiler chickens. However, no significant differences were observed in crypt depth (CD) or the VH/CD ratio. Similarly, Tufarelli et al. (2023) reported increased VH and VH/CD ratios in broilers fed with 5% and 10% HC in the diets. In contrast, no change has been observed in the intestinal morphology of the broilers with dietary HS up to 20% inclusion (Sana et al., 2024). The height of the intestinal villi is directly linked to the rate at which nutrients are absorbed and overall performance improvements (Vispute et al., 2019). Recent research by Taubner et al. (2023) has highlighted that HS contains biologically active compounds that may influence digestion by interacting with various receptors and enzymes. Additionally, dietary supplementation with HS has been shown to enhance gut microbiota homeostasis (Opyd et al., 2020), thus preventing dysbiosis and strengthening the mucosal barrier against pathogenic bacteria (Rubio, 2019).

The color of chicken meat could influence consumer preferences, and the degree of skin pigmentation is influenced by the presence of lipid-soluble pigments like carotenoids in the feed (Mir *et al.*, 2017). The meta-analysis indicated that dietary hemp products did not affect CP, EE, pH, or meat color. Similarly, Tufarelli *et al.* (2023) reported that dietary HC did not affect meat physicochemical parameters. In addition, HO and HS supplementation in the broiler diet did not affect meat pH, but a high level of inclusion was reported to affect the yellowness of meat color (Kanbur, 2022; Stastnik *et al.*, 2019).

In conclusion, the results of this meta-analysis demonstrated that adding hemp products to broiler diets had no adverse effect on performance, blood biochemistry profile, intestine morphology, or meat physicochemical parameters. Moreover, dietary hemp products improved lipid plasma profile and villus height. Therefore, hemp products could be recommended as an alternative feedstuff in broiler production.

### Acknowledgments

This work was supported by King Mongkut's Institute of Technology Ladkrabang Research Fund under the KMITL Doctoral Scholarship (KDS2022/028).

#### References

- Alagawany, M., Elnesr, S. S., Farag, M. R., Abd El-Hack, M. E., Khafaga, A. F., Taha, A. E. and Dhama, K. (2019). Omega-3 and omega-6 fatty acids in poultry nutrition: effect on production performance and health. Animals, 9:573.
- Callaway, J. C. (2004). Hemp seed as a nutritional resource: an overview. Euphytica, 140:65-72
- DerSimonian, R. and Laird, N. (2015). Meta-analysis in clinical trials revisited. Contemporary clinical trials, 45:139-145.
- EFSA (2011). Scientific Opinion on the safety of hemp (*Cannabis genus*) for use as animal feed. EFSA Journal, 9:1-41.
- Eriksson, M. and Wall, H. (2012). Hemp seed cake in organic broiler diets. Animal Feed Science and Technology, 171:205-213.
- Gowda, S., Desai, P. B., Hull, V. V., Avinash, A. K., Vernekar, S. N. and Kulkarni, S. S. (2009). A review on laboratory liver function tests. The Pan African Medical Journal, 3:17.
- Gurevitch, J., Koricheva, J., Nakagawa, S. and Stewart, G. (2018). Meta-analysis and the science of research synthesis. Nature, 555:175-182.
- Higgins, J. P., Thompson, S. G., Deeks, J. J. and Altman, D. G. (2003). Measuring inconsistency in meta-analyses. BMJ, 327:557-560.
- Jing, M., Zhao, S. and House, J. D. (2017). Performance and tissue fatty acid profile of broiler chickens and laying hens fed hemp oil and HempOmegaTM. Poultry Science, 96:1809-1819.
- Kanbur, G. (2022). Growth-depressing effect of dietary hempseed oil on broiler performance in the starting period and alterations in meat oxidation, serum parameters and abdominal fatty acids. Animal Science Papers and Reports, 40:203-216.

- Karlsson, L., Finell, M. and Martinsson, K. (2010). Effects of increasing amounts of hempseed cake in the diet of dairy cows on the production and composition of milk. Animal, 4:1854-1860.
- Khan, R. U., Durrani, F.-E.-R., Chand, N., Anwar, H., Naz, S., Farooqi, A. and Manzoor, M. N. (2009). Effect of Cannabis Sativa Fortified Feed on Muscle Growth and Visceral Organs in Broiler Chicks. International Journal of Biology and Biotechnology, 6:179-182.
- Khan, R. U., Durrani, F. R., Chand, N. and Anwar, H. (2010). Influence of feed supplementation with cannabis sativa on quality of broilers carcass. Pakistan Veterinary Journal, 30:34-38.
- Koricheva, J., Gurevitch, J. and Mengersen, K. (2013). Handbook of meta-analysis in ecology and evolution. New Jersey, Princeton University Press, pp. 3-14.
- Mahmoudi, M., Farhoomand, P. and Nourmohammadi, R. (2015). Effects of different levels of hemp seed (Cannabis sativa L.) and dextran oligosaccharide on growth performance and antibody titer response of broiler chickens. Italian Journal of Animal Science, 14:114-119.
- Mir, N. A., Rafiq, A., Kumar, F., Singh, V. and Shukla, V. (2017). Determinants of broiler chicken meat quality and factors affecting them: a review. Journal of food science and technology, 54:2997-3009.
- Ogbuewu, I. P., Emenalom, O. O. and Okoli, I. C. (2015). Alternative feedstuffs and their effects on blood chemistry and haematology of rabbits and chickens: a review. Comparative Clinical Pathology, 26:277-286.
- Ogbuewu, I. P., Okoro, V. M. and Mbajiorgu, C. A. (2020). Probiotic-yeast improves performance indicators in broiler chickens: evidence from meta-analysis. Applied Ecology and Environmental Research, 18.
- Ogbuewu, I. P., Mabelebele, M. and Mbajiorgu, C. A. (2023). Meta-analysis of blood indices and production physiology of broiler chickens on dietary fermented cassava intervention. Tropical Animal Health and Production, 55:368.
- Opyd, P. M., Jurgoński, A., Fotschki, B. and Juśkiewicz, J. (2020). Dietary hemp seeds more effectively attenuate disorders in genetically obese rats than their lipid fraction. The Journal of nutrition, 150:1425-1433.
- Rasool, U. (2018). Safety and efficacy of hemp products in broiler production (Master Thesis). The University of Manitoba, Canada.
- Rubio, L. A. (2019). Possibilities of early life programming in broiler chickens via intestinal microbiota modulation. Poultry science, 98:695-706.
- Sana, B., Chand, N., Naz, S., Alhidary, I. A., Khan, R. U., Shamsi, S. and Tufarelli, V. (2024). Effects of hempseed (*Cannabis sativa* L.) in diet on growth, gut health, and immunity in broilers. Veterinary Quarterly, 44:1-10.
- Skřivan, M., Englmaierová, M., Taubner, T. and Skřivanová, E. (2020). Effects of dietary hemp seed and flaxseed on growth performance, meat fatty acid compositions, liver tocopherol concentration and bone strength of cockerels. Animals, 10:458.
- Small, E. (2015). Evolution and Classification of Cannabis sativa (Marijuana, Hemp) in Relation to Human Utilization. Botanical Review, 81:189-294.
- Stillhart, C., Vučićević, K., Augustijns, P., Basit, A. W., Batchelor, H., Flanagan, T. R., ... and Müllertz, A. (2020). Impact of gastrointestinal physiology on drug absorption in special populations—An UNGAP review. European Journal of Pharmaceutical Sciences, 147:105280.
- Sopian, Y., Sivapirunthep, P. and Chaosap, C. (2024). Effect of hempseed products on growth performance, carcass yield, omega-3, and omega-6 fatty acids in broiler: A meta-analysis. IOP Conference Series: Earth and Environmental Science, 1377:012081.

- Stastnik, O., Jůzl, M., Karásek, F., Fernandová, D., Mrkvicová, E., Pavlata, L., Nedomová, Š., Vyhnánek, T., Trojan, V. and Doležal, P. (2019). The effect of hempseed expellers on selected quality indicators of broiler chicken 's meat. Acta Veterinaria Brno, 88:121-128.
- Stastnik, O. N. D. R. E. J., Karasek, F. I. L. I. P., Stenclova, H. A. N. A., Burdova, E., Kalhotka, L., Trojan, V. and Mrkvicova, E. (2016). The effect of hemp by-products feeding on gut microbiota and growth of broiler chickens. MendelNet, 289-293.
- Taubner, T., Skřivan, M., Englmaierová, M. and Malá, L. (2023). Effects of hemp seed and flaxseed on enzyme activity in the broiler chicken digestive tract. Animal, 17:100765.
- Tufarelli, V., Losacco, C., Tedone, L., Passantino, L., Tarricone, S., Laudadio, V. and Colonna, M. A. (2023). Hemp seed (*Cannabis sativa* L.) cake as sustainable dietary additive in slow-growing broilers: effects on performance, meat quality, oxidative stability and gut health. Veterinary Quarterly, 43:1-12.
- Vispute, M. M., Sharma, D., Mandal, A. B., Rokade, J. J., Tyagi, P. K. and Yadav, A. S. (2019). Effect of dietary supplementation of hemp (*Cannabis sativa*) and dill seed (*Anethum graveolens*) on performance, serum biochemicals and gut health of broiler chickens. Journal of Animal Physiology and Animal Nutrition, 103:525-533.
- Vispute, M. M., Sharma, D., Biswas, A. K., Rokade, J. J., Chaple, A. R., Biswas, A. and Kapgate, M. G. (2021). Dietary hemp (*Cannabis sativa* L.) and dill seed (*Anethum graveolens*) improve physicochemical properties, oxidative stability, and sensory attributes of broiler meat. ACS Food Science and Technology, 1:453-461.
- Vonapartis, E., Aubin, M. P., Seguin, P., Mustafa, A. F. and Charron, J. B. (2015). Seed composition of ten industrial hemp cultivars approved for production in Canada. Journal of Food Composition and Analysis, 39:8-12.
- Wallace, B. C., Lajeunesse, M. J., Dietz, G., Dahabreh, I. J., Trikalinos, T. A., Schmid, C. H. and Gurevitch, J. (2017). Open MEE: Intuitive, open-source software for meta-analysis in ecology and evolutionary biology. Methods in Ecology and Evolution, 8:941-947.
- Xu, Y., Li, J., Zhao, J., Wang, W., Griffin, J., Li, Y., Bean, S., Tilley, M. and Wang, D. (2021). Hempseed as a nutritious and healthy human food or animal feed source: a review. International Journal of Food Science and Technology, 56:530-543.

(Received: 23 September 2024, Revised: 9 January 2025, Accepted: 15 January 2025)